
## Year 1: Week 5, Day 3


## Weight

Each day covers one maths topic. It should take you about 1 hour or just a little more.


1. Start by reading through the **Learning Reminders**. They come from our *PowerPoint* slides.




Tackle the questions on the Practice Sheet.
 There might be a choice of either Mild (easier) or Hot (harder)!
 Check the answers.



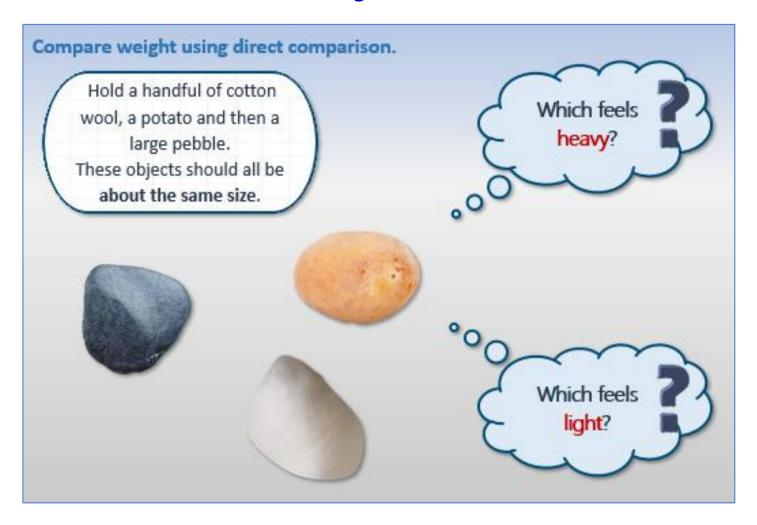
3. Finding it tricky? That's OK... have a go with a grown-up at A Bit Stuck?



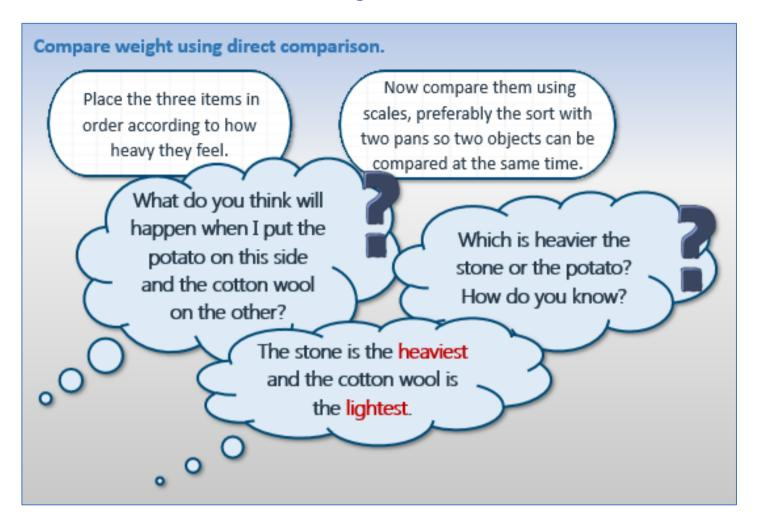
4. Have I mastered the topic? A few questions to Check your understanding. Fold the page to hide the answers!



## **Learning Reminders**



## **Learning Reminders**



## **Practice Sheet Mild**

## Which is heavier?

Circle the object in each pair that you think would weigh more.



































## Challenge

Draw an object that would be heavier than the two examples given, e.g. a lorry and a car – you might draw a plane.

© Hamilton Trust

## **Practice Sheet Hot**

Comparing objects?

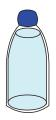
Which objects might be **heavier** than the glue stick? Circle those you think would weigh more.
















Which objects might be lighter than the shoe? Circle those you think would weigh less.





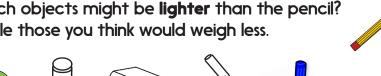








Which objects might be lighter than the pencil? Circle those you think would weigh less.

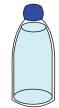














#### Challenge

Now think of three items that would weigh about the same as a toy car.



Draw them here:

© Hamilton Trust

### **Practice Sheets Answers**

#### Which is heavier? (mild)

- 1. Lorry
- 2. Tractor
- 3. Bike
- 4. Scooter
- 5. Roller boot
- 6. Plane
- 7. Banana
- 9. Apple
- 10. Football

#### Comparing objects (hot)

The chair, water bottle and lunchbox might all be heavier than the glue stick. The pen, glue stick, paintbrush and lunchbox might all be lighter than the shoe. The drawing pin, straw and needle might all be lighter than the pencil.

#### Challenge

Items that would weigh about the same as a toy car, e.g. glue stick, apple, small rubber, whiteboard pen....

© Hamilton Trust

## A Bit Stuck? Ups and downs

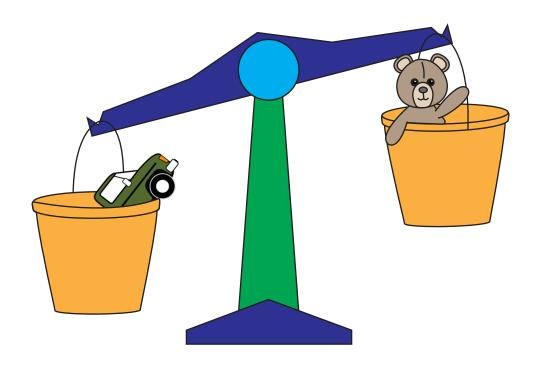
## Things you will need:

Toys



#### What to do:

- Choose two toys.
- Hold a toy in each hand with your arms outstretched you be the balance! Guess which is heavier. Which arm needs to move up and which needs to move down?.
- · Repeat with other pairs of toys.



## Learning outcomes

• I can compare the weights of two toys.

© Hamilton Trust

## Check your understanding Questions

#### Which is heavier...

- i. A potato or a pebble?
- ii. A book or a shoe?
- iii. A soft toy or a paint pot?

Ask an adult to help you to use some scales to find out.

Sometimes, always, never true...

- A book is the same weight as 12 marbles?
- A shoe is heavier than a sock?
- A big handful of cotton wool is lighter than three 50p coins?

Fold here to hide answers

# Check your understanding Answers

#### Which is heavier...

- (i) A potato or a pebble? Could be quite similar. Best checked on a scale.
- (ii) A book or a shoe? Varies, depending on the book (or the shoe!).
- (iii) A soft toy or a paint pot? Varies, try different soft toys.

Ask an adult to help you to use some scales to find out.

Check children understand how to use a pair of balance scales if you have them, e.g. ensuring it is balanced and stable before placing objects, placing objects carefully and realising the side going down contains the heavier object.

Sometimes, always, never true...

- A book is the same weight as 12 marbles? Sometimes depends on the book.
- A shoe is heavier than a sock? Always.
- A big handful of cotton wool is lighter than three 50p coins? Sometimes depends on the density of the cotton wool.